

QUICK FACTS

Touro University Worldwide (TUW) quick facts are based on IPEDS 12-month enrollments for 2023-2024



12-MONTH ENROLLMENT BY SCHOOL STUDENTS 2% 2% 49% 17% Behavioral and Applied Sciences Undergraduates | 627 19.7% Business and Management ŤŤŤŤŤŤ Graduates | 2,560 Health and Human Services 80.3% Psychology 12% 100% Total Students | 3,187 General Studies Undeclared. 18%



12-MONTH ENROLLMENT BY GENDER



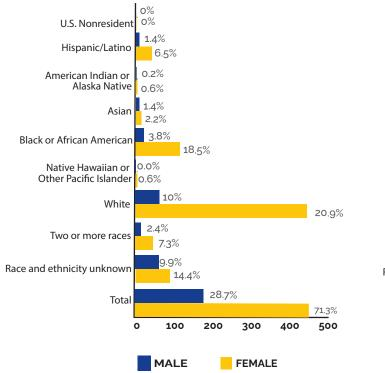
Female: 2381 (75%)



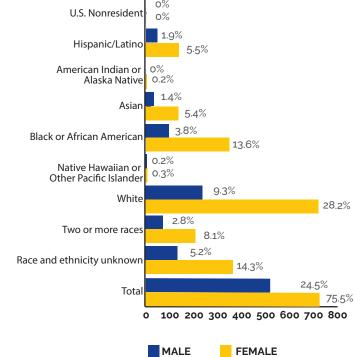


STUDENTS

12-MONTH UNDUPLICATED COUNT RACE/ETHNICITY AND GENDER FULL-TIME AND PART-TIME UNDERGRADUATE

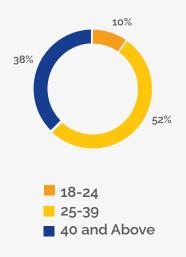


12-MONTH UNDUPLICATED COUNT RACE/ETHNICITY AND GENDER FULL-TIME AND PART-TIME GRADUATES



V

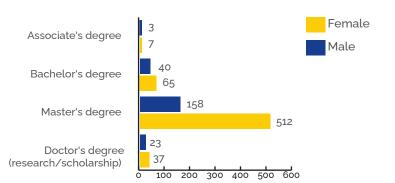
12-MONTH UNDERGRADUATES AND GRADUATES STUDENTS BY AGE GROUP



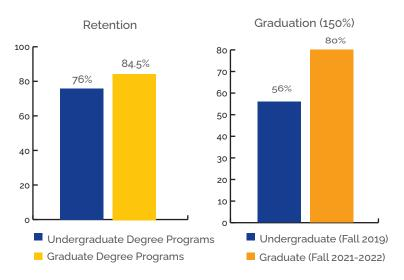


DEGREES

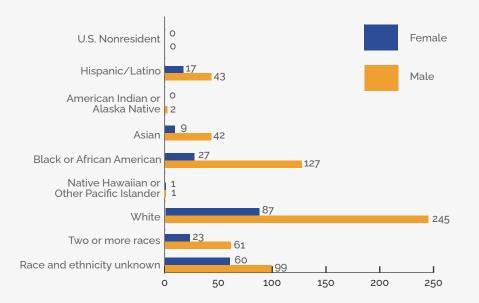
DEGREE AWARDED BY GENDER JULY 1, 2023 – JUNE 30 2024



RETENTION & GRADUATION RATES IN % (2019 - 2023)



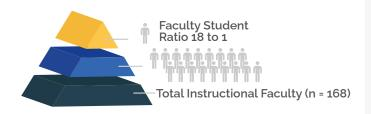
DEGREE AWARDED BY GENDER RACE/ETHNICITY JULY 1, 2023 – JUNE 30 2024

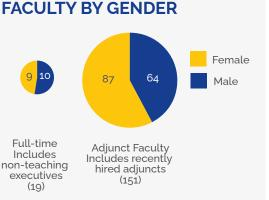




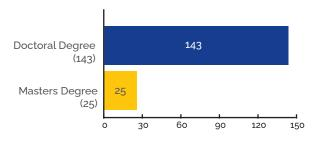
FACULTY & STAFF

FACULTY AND STAFF JULY 1, 2023 – JUNE 30, 2024

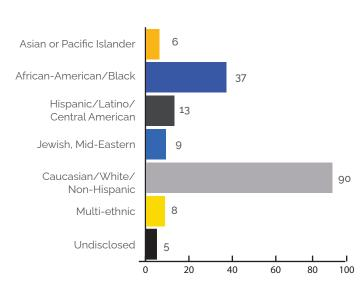




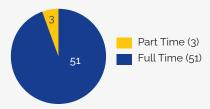
FACULTY BY DEGREE LEVEL



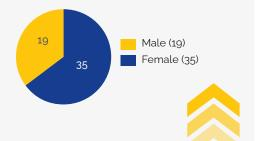
FACULTY BY RACE/ETHNICITY







STAFF GENDER



STAFF BY RACE/ETHNICITY

